



WORCD6240 WORCD6263 WORCD6440 WORCD6463

Wolverine Type A RCD Series







Overview:

Wolverine Din Rail mounted RCDs (WORCD series) offer fast and flexible installation for safety of personal and equipment protection applications in domestic and small commercial environments. Being fully certified in accordance with standard AS/NZS and IEC 61008-1 (Residual current circuit breakers for household and similar purposes). Providing protection against earth faults that may occur in equipment and reduce the effects of electric shock and save lives by cutting off supply if they have measured an imbalance between the live and neutral cables above the sensitivity level where current flowing in the live and neutral cables becomes imbalanced from current flowing to earth.

They feature easy-to-use terminals, din assembly and U-style busbar suitability. The Wolverine RCDs are available in type A sensing characteristic and ideal for applications for protection of general everyday use and available in 30mA operating current. Type A RCDs are sensitive to both sinusoidal currents and "unidirectional pulsed" currents, which may be present in modern electrical systems with electronic devices for rectifying the current or similar equipment. They are ideal for protection in applications for electronic components, inverters, class 1 IT & multimedia equipment, power supplies for class 2 equipment, lighting controls, induction hobs and washing machines.

Page 1 of 3



Catalogue Number	Description
WORCD6240	RCD Residual Current Device 6kA 2 Pole 40 Amp 230 240V 30mA Type A 2 Module
WORCD6263	RCD Residual Current Device 6kA 2 Pole 63 Amp 230 240V 30mA Type A 2 Module
WORCD6440 RCD Residual Current Device 6kA 4 Pole 40 Amp 400 415V 30mA Type A 4 Module	
WORCD6463	RCD Residual Current Device 6kA 4 Pole 63 Amp 400 415V 30mA Type A 4 Module

Standard Number:

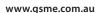
AS/NZS_61008.1

Certification Number:

GMA-515235-EA

GSM Electrical (Australia) Pty Ltd

Level 2, 142-144 Fullarton Road, Rose Park SA 5067 P: 1300 301 838 F: 1300 301 778 E: service@gsme.com.au





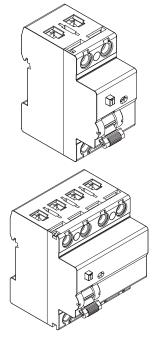


Data Specification Sheet June 2023





WORCD6240 WORCD6263 WORCD6440 WORCD6463



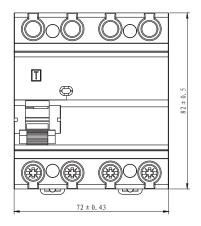
Wolverine Type A RCD Series

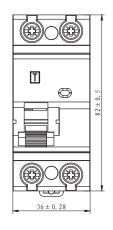


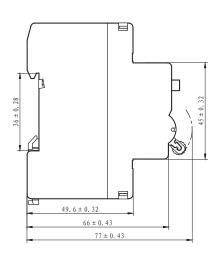
	I _	
Electrical Features	Туре	Electro-magnetic
	Current Rating	40A,63A
	Rated Voltage	230/240V,400/415V
	Pole Number	1P+N,3P+N
	Type (wave form of the earth leakage)	Type A
	Breaking Capacity	6kA
	Rated Frequency	50/60Hz
	Rated Sensitivity I n	30mA only available
	Rated Impulse Withstand Voltage Uimp	4000V
	Rated making and breaking capacity	400A,630A
	Terminal Connection Height	19mm
	Pollution Degree	2
	Standard	AS/NZS 61008.1
	Approval certificate number	GMA-515235-EA
Mechanical Features	Protection Degree	IP20
	Electro-mechanical endurance	4,000 cycles
	Contact Position Indicator	Yes
	Ambient Temperature	-25~+40
Installation	Terminal Connection Type	Cable/U-type busbar/Pin-type busbar
	Terminal Size Top/Bottom For Cable	25mm²
	Maximum Tightening Torque	3.5 Nm
	Recommended tightening torque for terminals	1.5 Nm
	Mounting	On DIN rail EN 60715 (35mm) by means of fast clip device
	Connection	Terminal Screw terminal, Pillar terminal with clamp
	Application	Residential and Light Commercial

Page 2 of 3









Standard Number: AS/NZS_61008.1

GMA-515235-EA

Certification Number:

www.gsme.com.au

GSM Electrical (Australia) Pty Ltd

Level 2, 142-144 Fullarton Road, Rose Park SA 5067 P: 1300 301 838 F: 1300 301 778 E: service@gsme.com.au



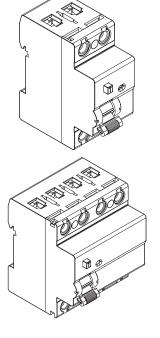


Data Specification Sheet June 2023





WORCD6240 WORCD6263 WORCD6440 WORCD6463



Page 3 of 3



Wolverine Type A RCD Series



Installation Instruction

This product MUST be installed by a licensed electrician.

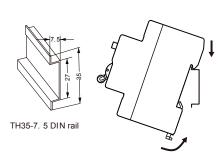
Line and Load can be top or bottom.

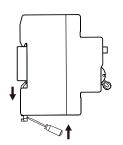
To avoid damage to RCD disconnect before insulation testing Connect the Neutral cable before the Line active cable.

- Used in domestic installations, as well commercial electrical distribution systems.
- · Protection of circuits against short-circuit currents.
- Protection of circuits against overload currents.

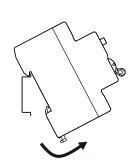
Wiring **Status Indication** L: 14mm T S: (1-25)mm² Yellow Recommended ION FAULT 0 OFF Green-RCD turned off. Yellow-RCD tripped from fault or test button. RED-RCD is on

Mounting





Dismounting



WARNING: If RCD trips it maybe caused by either, overload, short circuit or earth leakage. The installation should be checked before resetting RCD.

Standard Number: AS/NZS_61008.1 **Certification Number:**

GMA-515235-EA

GSM Electrical (Australia) Pty Ltd

Level 2, 142-144 Fullarton Road, Rose Park SA 5067 P: 1300 301 838 F: 1300 301 778 E: service@gsme.com.au www.gsme.com.au



