

MECHANISMS

AC, Printed, Electronic & USB Charger Mechanisms

Specification 20 20









AC MECHANISMS

Connected Switchgear offers a variety of mechanisms to complement our range of socket outlets and wall switches - AC, data, phone, audio, and printed just to name a few. All Connected Switchgear mechanisms are interchangeable across our entire range of product.*

[FEATURES]

- · Polycarbonate Material
- · Brass Terminal Screws
- · Silver/Nickel Switch Contacts
- Ratings of 250V AC 10AX, 16AX, 25A and 32A
- · Available in Black and White
- Interchangeable with all Connected
 Switchgear switch plates*

[TECHNICAL PARAMETERS]

- Rated Voltage: 250V AC
- Rated Frequency: 50/60Hz
- Complies with: AS/NZS 3100:2009 AS/NZS 3133:2013

[APPROVALS]

SAA Approved

[IMAGES]



MHDMI



M25S



CAT6



M163P



M2W32F-OV



MNR



TVCP



MRCARR

*32A mechanisms are not compatible with B-POD10X BASIX Series Product.

| AC AND INDICATOR MECHANISMS | | | | |
|-----------------------------|---------------|--|--------|--|
| Product Code | Rating (Amps) | Description | Colour | |
| M2W10F | 10AX | 250V AC 1 Way/2Way | WHITE | |
| M2W16F | 16AX | 250V AC 1 Way/2 Way | WHITE | |
| MIODP | 10AX | 250V AC Mechanism Double Pole | WHITE | |
| M20DP | 20 | 250V AC Mechanism Double Pole | WHITE | |
| M32DP | 32 | 250V AC Mechanism Double Pole | WHITE | |
| MIOINT | 10AX | 250V AC Intermediate Switching | WHITE | |
| М16ВР | 16AX | 250V AC Bell Press Mechanism | WHITE | |
| M25S | 25 | 250V AC Split Mechanism | WHITE | |
| MI63P | 16 | 250V AC 3 Position Rotary Mechanism | WHITE | |
| M163P-K | - | 3 Position Rotary Mechanism DOLLY ONLY | WHITE | |
| MNR | - | 250V AC Neon Indicator | RED | |
| MNG | - | 250V AC Neon Indicator | GREEN | |
| M2W10FB | 10AX | 250V AC 1 Way/2Way | BLACK | |
| M2W16FB | 16AX | 250V AC 1 Way/2 Way | BLACK | |
| M10DPB | 10AX | 250V AC Mechanism Double Pole | BLACK | |
| M20DPB | 20 | 250V AC Mechanism Double Pole | BLACK | |
| M32DPB | 32 | 250V AC Mechanism Double Pole | BLACK | |
| M10INTB | 10AX | 250V AC Intermediate Mechanism | BLACK | |
| М16ВРВ | 16AX | 250V AC Bell Press Mechanism | BLACK | |
| M25SB | 25 | 250V AC Split Mechanism | BLACK | |
| M163PB | 16 | 250V AC 3 Position Rotary Mechanism | BLACK | |
| М163РВ-КВ | - | 3 Position Rotary Mechanism DOLLY ONLY | BLACK | |



| | | PRINTED MECHANISMS | |
|--------------|---------------|---|--------|
| Product Code | Rating (Amps) | Description Description | Colour |
| M2W10F-Z1 | 10AX | 250V AC 1 Way/2Way "ZONE 1" | WHITE |
| M2W10F-Z2 | 10AX | 250V AC 1 Way/2 Way "ZONE 2" | WHITE |
| M2W10F-Z3 | 10AX | 250V AC 1 Way/2 Way "ZONE 3" | WHITE |
| M2W10F-B1 | 10AX | 250V AC 1 Way/2 Way "BEDROOM 1" | WHITE |
| M2W10F-B2 | 10AX | 250V AC 1 Way/2 Way "BEDROOM 2" | WHITE |
| M2W10F-B3 | 10AX | 250V AC 1 Way/2 Way "BEDROOM 3" | WHITE |
| M2W10F-FN | 10AX | 250V AC 1 Way/2 Way "FAN" | WHITE |
| M2W10F-HT | 10AX | 250V AC 1 Way/2 Way "HEAT" | WHITE |
| M2W10F-LT | 10AX | 250V AC 1 Way/2 Way "LIGHT" | WHITE |
| M2W16F-DN | 16AX | 250V AC 1 Way/2 Way "DAY/NIGHT" | WHITE |
| M2W32F-HP | 32AX | 250V AC Mechanism Double Pole "HOT PLATE" | WHITE |
| M2W32F-OV | 32AX | 250V AC Mechanism Double Pole "OVEN" | WHITE |
| M2W32F-RN | 32AX | 250V AC Mechanism Double Pole "RANGE" | WHITE |
| M2W32F-ST | 32AX | 250V AC Mechanism Double Pole "STOVE" | WHITE |
| M2W10FB-Z1 | 10AX | 250V AC 1 Way/2Way "ZONE 1" | BLACK |
| M2W10FB-Z2 | 10AX | 250V AC 1 Way/2 Way "ZONE 2" | BLACK |
| M2W10FB-Z3 | 10AX | 250V AC 1 Way/2 Way "ZONE 3" | BLACK |
| M2W10FB-B1 | 10AX | 250V AC 1 Way/2 Way "BEDROOM 1" | BLACK |
| M2W10FB-B2 | 10AX | 250V AC 1 Way/2 Way "BEDROOM 2" | BLACK |
| M2W10FB-B3 | 10AX | 250V AC 1 Way/2 Way "BEDROOM 3" | BLACK |
| M2W32FB-HP | 32AX | 250V AC Mechanism Double Pole "HOT PLATE" | BLACK |
| M2W32FB-OV | 32AX | 250V AC Mechanism Double Pole "OVEN" | BLACK |
| M2W32FB-RN | 32AX | 250V AC Mechanism Double Pole "RANGE" | BLACK |
| M2W32FB-ST | 32AX | 250V AC Mechanism Double Pole "STOVE" | BLACK |



| AUDIO VISUAL MECHANISMS | | | |
|-------------------------|------------------------------------|-----------------|--|
| Product Code | Description | Colour | |
| MHDMI | HDMI Mechanism with Nickel Plating | WHITE | |
| MHDMIB | HDMI Mechanism with Nickel Plating | BLACK | |
| MRCARB | RCA Recessed Mechanism | WHITE/BLACK ID | |
| MRCARBB | RCA Recessed Mechanism | BLACK/BLACK ID | |
| MRCARR | RCA Recessed Mechanism | WHITE/RED ID | |
| MRCARRB | RCA Recessed Mechanism | BLACK/RED ID | |
| MRCARW | RCA Recessed Mechanism | WHITE/WHITE ID | |
| MRCARWB | RCA Recessed Mechanism | BLACK/WHITE ID | |
| MRCARY | RCA Recessed Mechanism | WHITE/YELLOW ID | |
| MRCARYB | RCA Recessed Mechanism | BLACK/YELLOW ID | |

| DATA MECHANISMS | | | |
|---------------------|-------------------------------|--------|--|
| Product Code | Description | Colour | |
| CAT3P | Cat 3 RJ11/12 Punch Down Type | WHITE | |
| CAT5E | Cat 5E RJ45 Punch Down Type | WHITE | |
| CAT6 | Cat 6 RJ45 Punch Down Type | WHITE | |
| CAT3PB | Cat 3 RJ11/12 Punch Down Type | BLACK | |
| CAT5EB | Cat 5E RJ45 Punch Down Type | BLACK | |
| CAT6B | Cat 6 RJ45 Punch Down Type | BLACK | |

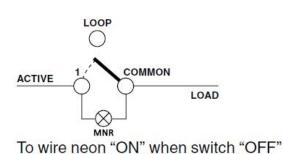
| TV MECHANISMS | | | |
|---------------------|--|--------|--|
| Product Code | Description | Colour | |
| TVCP | TV Connector 750hm to suit "Pay TV" - F Type to F Type | WHITE | |
| TVSSF | TV Antenna Socket 75 Ohm - PAL to Screw Fix Solderless | WHITE | |
| TVSSFF | TV Antenna Socket 75 Ohm - PAL to F Type | WHITE | |
| TVCPB | TV Connector 750hm to suit "Pay TV" - F Type to F Type | BLACK | |
| TVSSFB | TV Antenna Socket 75 Ohm - PAL to Screw Fix Solderless | BLACK | |
| TVSSFFB | TV Antenna Socket 75 Ohm - PAL to F Type | BLACK | |



[WIRING DIAGRAM]

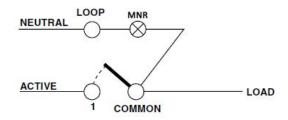
NEON INDICATOR MNR & MNG

One-Way Neon Indicator



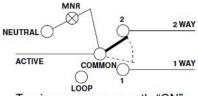
NEUTRAL LOAD LOAD

To wire neon permanently "ON"

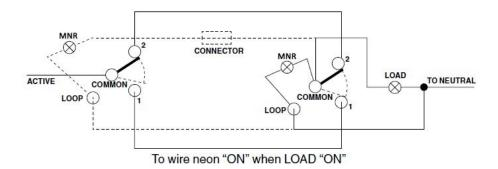


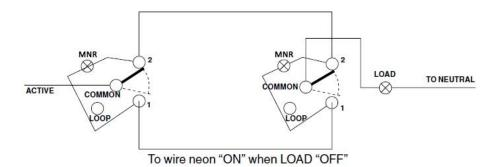
To wire neon "ON" when switch "ON"

One-Way/Two Way Neon Indicator



To wire neon permanently "ON"





MECHANISMS

ELECTRONIC SWITCH MECHANISMS

Connected Switchgear's range of electronic switch mechanisms are designed to give a modern look and feel across all series of grid plates and covers. Designed with a tactile switch and a blue LED indicator for ease of location in low light areas.

[FEATURES]

- · Blue LED Indicator
- · Available in Black and White
- Interchangeable with all Connected Switchgear Plates

[COMPATIBILITY]

- · Non-dimmable LED lamps
- Incandescent Light Loads
- LV & MV Halogen Light Loads

[TECHNICAL PARAMETERS]

- Rated Voltage: 250V AC
- · Rated Frequency: 50Hz
- Operating Temp: -10°C 50°C
- · Max Load: 350VA
- Min Load: 10VA*
- Complies with: AS/NZS 60669.1:2013 AS/NZS 60669.2.1:2013

[APPROVALS]

· Global Mark Approved

[IMAGE]







*NOTE:

- 1. Certain applications may require a load correction device (MLCD) where a minimum load cannot be achieved.
- 2. In applications where the combined inrush current or load exceeds the rated current, a current limiting device is required to be installed.

ELECTRONIC DIMMER MECHANISMS

Connected Switchgear's range of electronic dimmer mechanisms are designed to give a modern look and feel across all series of grid plates and covers. Designed with a tactile switch and a blue LED indicator for ease of location in low light areas. Operating as both on/off switch with dimming function and last position memory recall.

[FEATURES]

- Blue LED Indicator
- On/Off/Dim Function
- Last Dim Level Memory
- Available in Black and White
- Interchangeable with all Connected Switchgear plates

[COMPATIBILITY]

- Dimmable LED lamps
- Incandescent Light Loads
- LV & MV Halogen Light Loads

[TECHNICAL PARAMETERS]

- Rated Voltage: 250V AC
- Rated Frequency: 50Hz
- Operating Temp: -10°C 50°C
- Max Load: 350VA
- Min Load: 10VA*
- Complies with: AS/NZS 60669.1:2013 AS/NZS 60669.2.1:2013

[APPROVALS]

Global Mark Approved

[IMAGE]



MTDM350



MTDM350B

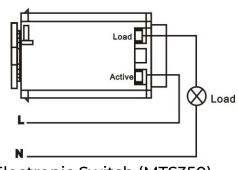


*NOTE:

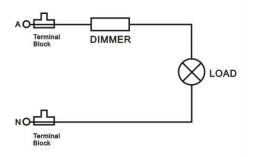
- 1. Certain applications may require a load correction device (MLCD) where a minimum load cannot be achieved.
- 2. In applications where the combined inrush current or load exceeds the rated current, a current limiting device is required to be installed.

| ELECTRONIC MECHANISMS | | | | |
|-----------------------|-----------|-----------|-------------------|--------|
| Product Code | Min. Load | Max. Load | Туре | Colour |
| MTS350 | 10VA | 350VA | Electronic Switch | WHITE |
| MTDM350 | 10VA | 350VA | Electronic Dimmer | WHITE |
| MTS350B | 10VA | 350VA | Electronic Switch | BLACK |
| MTDM350B | 10VA | 350VA | Electronic Dimmer | BLACK |

[WIRING DIAGRAM]







Electronic Dimmer (MTDM350)

USB CHARGER MECHANISMS

Connected Switchgear manufactures a variety of USB charger mechanisms and devices, from singular USB mechanisms to our latest fast charge dual USB charger with a maximum output of 6.2A 5V. The unique design allows for optional extension cables to a length of 2.4M that will allow the charging device to be placed separately to the USB mechanism outlet position. This allows installation in a wide variety of applications including those with limited space.

[FEATURES]

MUSB₁₂

- Output 5V 1.2A
- Recharges All Electronic Devices
 Including Smart Phones & Tablets
- Interchangeable across all CSG plates*
- · Available in Black & White

MUSB31R

- Fast Charge Capability
- Output 5V 6.2A (2 x 3.1A)
- · Not Device Specific
- · Optional 2.4M Extension Leads
- Interchangeable across all CSG plates
- · Available in Black & White

[TECHNICAL PARAMETERS]

MUSB₁₂

- Input Voltage: 100 240V AC
- Input Frequency: 50/60Hz
- · Output Voltage: 5V DC
- Output Current: 1.2A
- Max Output Power: 5W
- Complies with: AS/NZS 60950.1:2015

MUSB31R

- Input Voltage: 220 240V AC
- Input Frequency: 50/60Hz
- Output Voltage: 5V DC
- Total Output Current: 6.2A
- Max Output Power: 2 x 3.1A
- Standby Power: 70mW
- Complies with: AS/NZS 60950.1:2015

[APPROVALS]

Global Mark Approved

[IMAGES]







MUSB31R



MUSB31LL

*MUSB12 is not compatible with POD10X, POD10X-L and SS-POD10X

USB INTEGRATED OUTLET

Connected Switchgear manufactures a variety of USB charger mechanisms and devices, now including a USB charger power oultet. The port is not specific meaning your phone or tablet can be plugged into either USB port to charge. With a total output of 3.1A at 5V it provides adequate power to charge a mobile device.

[FEATURES]

- USB Output 5V 3.1A
- Power Outlet 10A
- Dual USB Output Not Device Specific
- Recharges All Electronic Devices
 Including Smart Phones & Tablets
- · Available in White

[TECHNICAL PARAMETERS]

- Input Voltage: 240V AC
- Input Frequency: 50/60Hz
- Output Voltage: 5V DC
- Output Current: 3.1A
- · Max Output Power: 5W
- Complies with:
 AS/NZS 3100:2009+A1-4
 AS/NZS 3112:2011+A1-3
 AS/NZS 60950.1:2015

[APPROVALS]

· SAA Approved

[IMAGES]





| USB CHARGER MECHANISMS | | | | |
|------------------------|---|------------------------|--------|--|
| Product Code | Type | Fast Charge Capable | Colour | |
| MUSB12 | USB Charger Mechanism 1.2A 5V | NO | WHITE | |
| MUS31R | Dual USB Remote Transformer 300mm Extension Leads 6.2A (2 x 3.1A) 5V | YES | WHITE | |
| MUSB31LL | Dual USB Remote Transformer 2.4m Extension Lead ONLY | - | WHITE | |
| MUSB12B | USB Charger Mechanism 1.2A 5V | NO | BLACK | |
| MUSB31RB | Dual USB Remote Transformer 300mm Extension Leads 6.2A (2 x 3.1A) 5V | YES | BLACK | |
| MUSB31LLB | Dual USB Remote Transformer 2.4m Extension Lead ONLY | - | BLACK | |
| USB-POD10 | Double Power Outlet with Integrated Dual USB Charger 240V AC 10A, USB 3.1A 5V | NO | WHITE | |

[WARRANTY]

Connected Switchgear mechanisms come with a trusted 5 Year In House Warranty. That means that you have peace of mind knowing that if a fault develops within a five year period, Connected Group Australia will cover the cost of replacing the product and it's installation.*

[RELATED PRODUCTS]





POD10X-L

In various applications where it is not possible to position the dual USB transformer pack behind the wall plate/ socket outlet, the optional 2.4m extension lead (MUSB31LL) allows for the transformer to be located in a more convenient location.

PB1-L with MTDM350

The additional switch mechanism is removable in all of our double socket outlets, allowing replacement with AC, electronic or USB mechanisms.





^{*} See our website for full terms and conditions www.connectedswitchgear.com.au