SIEMENS

Data sheet

3SE5413-0CD20-1EB1



Position switch in compact design 30 mm wide with connector plug M12 Snapaction contacts 1 NO+1 NC with roller plunger

SIRIUS
Mechanical position switches
3SE5
Yes
Yes
400 V
3
4 kV
IP67
30g / 11 ms
0.35 mm/5g
5 000 000
100 000
10 A
stainless steel
В
mechanical
0.05 mm
07/01/2006
15 N
70 mm
30 mm
-25 +85 °C
-25 +85 °C
none
mechanical
50 60 Hz
1
1
6 A
3 A
0.55 A
0.27 A

Enclosure		
design of the housing	block	
material of the enclosure	metal	
coating of the enclosure	painted	
design of the housing according to standard	No	
Drive Head		
design of the actuating element	roller plunger	
shape of the switch head	roller	
design of the switching function	positive opening	
circuit principle	snap-action contacts	
number of switching contacts safety-related	1	
design of plug-in connection	M12 connector, 5-pole: pin 1= terminal BK, pin 2= BK/WH, pin 3= BU, pin 4= BN, pin 5= GN/YE	
Installation/ mounting/ dimensions		
mounting position	any	
fastening method	screw fixing	
Connections/ Terminals		
type of electrical connection	M12 plug, fixed, 5-pole	
design of the interface for safety-related communication	without	
Communication/ Protocol		
design of the interface	without	
Certificates/ approvals		
General Product Approval		

other

Confirmation

Further information

Siemens has decided to exit the Russian market (see here).

https://press.siemens.com/global/en/pressrelease/siemens-wind-down-russian-business

Siemens is working on the renewal of the current EAC certificates.

Please contact your local Siemens office on the status of validity of the EAC certification if you intend to import or offer to supply these products to an EAC relevant market (other than the sanctioned EAEU member states Russia or Belarus).

Information on the packaging

https://support.industry.siemens.com/cs/ww/en/view/109813875

Information- and Downloadcenter (Catalogs, Brochures,...)

https://www.siemens.com/ic10

Industry Mall (Online ordering system)

 $\underline{https://mall.industry.siemens.com/mall/en/en/Catalog/product?mlfb=3SE5413-0CD20-1EB1$

Cax online generator

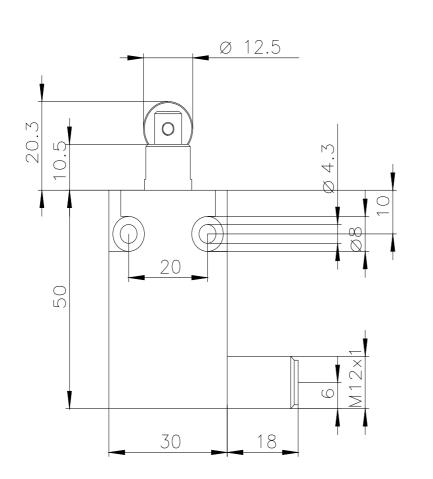
http://support.automation.siemens.com/WW/CAXorder/default.aspx?lang=en&mlfb=3SE5413-0CD20-1EB1

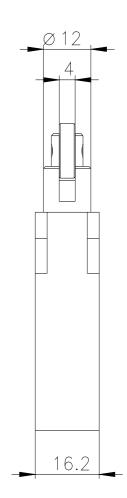
Service&Support (Manuals, Certificates, Characteristics, FAQs,...)

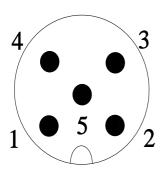
https://support.industry.siemens.com/cs/ww/en/ps/3SE5413-0CD20-1EB1

Image database (product images, 2D dimension drawings, 3D models, device circuit diagrams, EPLAN macros, ...)

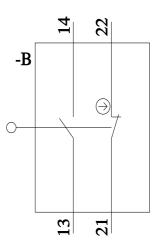
http://www.automation.siemens.com/bilddb/cax_de.aspx?mlfb=3SE5413-0CD20-1EB1&lang=en







,		
1	\rightarrow	22
2	\rightarrow	21
3	\rightarrow	14
4	\rightarrow	13
5	\rightarrow	PE
5	\rightarrow	PE



11/24/2023 🖸

Subject to change without notice © Copyright Siemens