
# **Product Environmental Profile**

## **CONNECTOR MODULAR JACK RJ45 CAT6 SHIELD**



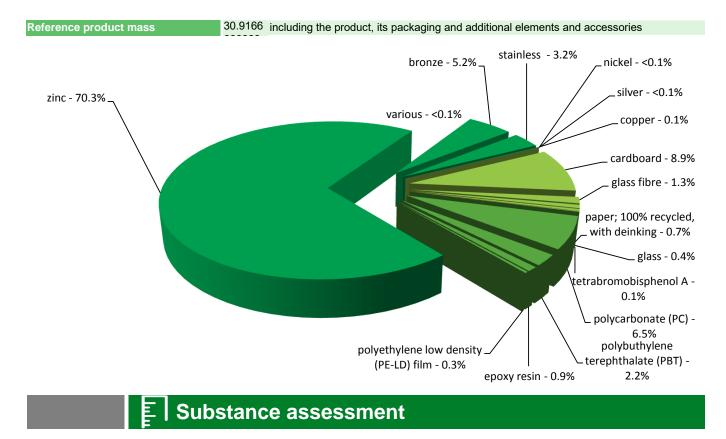




### General information

Representative product	CONNECTOR MODULAR JACK RJ45 CAT6 SHIELD -VDIB17776B24
Description of the product	The main purpose of the Actassi Modular Jack Cat6 STP RJ45 connector is as connecting hardware interface as specified within standard ISO11801 for the transmission over Ethernet protocols over LAN (Local Area Network) cabling installation within Buildings & Data Centres.
Functional unit	This RJ45 shielded connector designed & manufactured to transmit the following Cat 6 protocol in accordance with the international standards at 100 Ohms at the appropriate MHz frequencies. The connector has a keystone footprint. To carry out the connection, no tool is needed.

### Constituent materials



Products of this range are designed in conformity with the requirements of the RoHS directive (European Directive 2011/65/EU of 8 June 2011) and do not contain, or only contain in the authorised proportions, lead, mercury, cadmium, hexavalent chromium or flame retardants (polybrominated biphenyls - PBB, polybrominated diphenyl ethers - PBDE) as mentioned in the Directive

As the products of the range are designed in accordance with the RoHS Directive (European Directive 2002/95/EC of 27 January 2003), they can be incorporated without any restriction in an assembly or an installation subject to this Directive.

Details of ROHS and REACH substances information are available on the Schneider-Electric Green Premium website <a href="http://www2.schneider-electric.com/sites/corporate/en/products-services/green-premium/green-pr

# (1) Additional environmental information

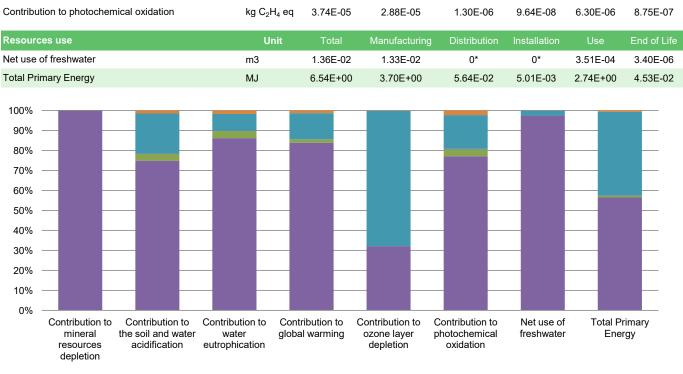
The CO	NNECTOR MODULAR JACK RJ45 CAT6 SHIELD presents the following relevent environmental aspects							
Manufacturing	Manufactured at a Schneider Electric production site ISO14001 certified							
	Weight and volume of the packaging optimized, based on the European Union's packaging directive							
Distribution	Packaging weight is 3.1 g, consisting of cardboard (89.92%), Paper (6.81%), Polyethylene low density (PE-LD) film (3.27%)							
	Product distribution optimised by setting up local distribution centres							
Installation	0							
Use	The product does not require special maintenance operations.							
	End of life optimized to decrease the amount of waste and allow recovery of the product components and materials							
	No special end-of-life treatment required. According to countries' practices this product can enter the usual end-of-life treatment process.							
End of life	treatment process.							
	Recyclability potential: 63% Based on Eco'DEEE method							

# $\mathcal{O}$ Environmental impacts

Reference life time	20 years						
Product category	Passive products - continuous	operation					
Installation elements	No special components needed	No special components needed					
Use scenario	Product dissipation is 0.00115 W full load, loading rate is 30% and service uptime percentage is 100%						
Geographical representativeness	France						
Technological representativeness	The main purpose of the Actassi Modular Jack Cat6 STP RJ45 connector is as connecting hardware interface as specified within standard ISO11801 for the transmission over Ethernet protocols over LAN (Local Area Network) cabling installation within Buildings & Data Centres.						
	Manufacturing Installation Use End of life						
Energy model used	Energy model used: CHINA	Electricity Mix; AC; consumption mix, at consumer; 230V; FR	Electricity Mix; AC; consumption mix, at consumer; 230V; FR	Electricity Mix; AC; consumption mix, at consumer; 230V; FR			

Compulsory indicators	CONNECTOR MODULAR JACK RJ45 CAT6 SHIELD - VDIB17776B24						
Impact indicators	Unit	Total	Manufacturing	Distribution	Installation	Use	End of Life
Contribution to mineral resources depletion	kg Sb eq	1.30E-05	1.30E-05	0*	0*	7.00E-09	0*
Contribution to the soil and water acidification	$kg SO_2 eq$	5.44E-04	4.07E-04	1.82E-05	9.18E-07	1.09E-04	8.23E-06
Contribution to water eutrophication	kg PO4 <sup>3-</sup> eq	1.20E-04	1.03E-04	4.19E-06	2.18E-07	1.01E-05	2.05E-06
Contribution to global warming	kg CO <sub>2</sub> eq	2.37E-01	1.99E-01	3.99E-03	2.95E-04	3.09E-02	3.17E-03
Contribution to ozone layer depletion	kg CFC11 eq	9.87E-08	3.17E-08	0*	2.39E-11	6.68E-08	1.84E-10

#### SCHN-2016-005 - PEP ECOPASSPORT® - CONNECTOR MODULAR JACK RJ45 CAT6 SHIELD



Manufacturing D	Distribution	Installation	∎Use	End of life
-----------------	--------------	--------------	------	-------------

Optional indicators		CONNECTO	R MODULAR JAC	K RJ45 CAT6	SHIELD - VDII	B17776B24	
Impact indicators	Unit	Total	Manufacturing	Distribution	Installation	Use	End of Life
Contribution to fossil resources depletion	MJ	3.23E+00	2.85E+00	5.60E-02	4.14E-03	2.84E-01	3.72E-02
Contribution to air pollution	m³	1.29E+02	1.28E+02	1.70E-01	3.24E-02	7.36E-01	2.91E-01
Contribution to water pollution	m³	3.00E+01	2.78E+01	6.56E-01	3.47E-02	1.21E+00	3.23E-01
Resources use	Unit	Total	Manufacturing	Distribution	Installation	Use	End of Life
Use of secondary material	kg	1.02E-03	1.02E-03	0*	0*	0*	0*
Total use of renewable primary energy resources	MJ	1.93E-01	6.35E-02	7.52E-05	0*	1.29E-01	4.55E-05
Total use of non-renewable primary energy resources	MJ	6.35E+00	3.63E+00	5.63E-02	5.01E-03	2.61E+00	4.52E-02
Use of renewable primary energy excluding renewable primary energy used as raw material	MJ	1.44E-01	1.40E-02	7.52E-05	0*	1.29E-01	4.55E-05
Use of renewable primary energy resources used as raw material	MJ	4.95E-02	4.95E-02	0*	0*	0*	0*
Use of non renewable primary energy excluding non renewable primary energy used as raw material	MJ	6.25E+00	3.54E+00	5.63E-02	5.01E-03	2.61E+00	4.52E-02
Use of non renewable primary energy resources used as raw material	MJ	9.57E-02	9.57E-02	0*	0*	0*	0*
Use of non renewable secondary fuels	MJ	0.00E+00	0*	0*	0*	0*	0*
Use of renewable secondary fuels	MJ	0.00E+00	0*	0*	0*	0*	0*
Waste categories	Unit	Total	Manufacturing	Distribution	Installation	Use	End of Life
Hazardous waste disposed	kg	4.75E-02	3.01E-03	0*	6.04E-03	0*	3.85E-02
Non hazardous waste disposed	kg	5.68E-02	5.53E-03	1.42E-04	1.37E-05	5.10E-02	1.25E-04
Radioactive waste disposed	kg	8.43E-04	3.49E-06	1.01E-07	0*	8.39E-04	1.97E-07
Other environmental information	Unit	Total	Manufacturing	Distribution	Installation	Use	End of Life
Materials for recycling	kg	1.77E-02	0*	0*	9.00E-05	0*	1.76E-02
Components for reuse	kg	0.00E+00	0*	0*	0*	0*	0*

#### SCHN-2016-005 - PEP ECOPASSPORT® - CONNECTOR MODULAR JACK RJ45 CAT6 SHIELD

Materials for energy recovery	kg	1.80E-04	0*	0*	1.00E-06	0*	1.79E-04
Exported Energy	MJ	0.00E+00	0*	0*	0*	0*	0*

 $^{\ast}$  represents less than 0.01% of the total life cycle of the reference flow

Life cycle assessment performed with EIME version EIME v5.5, database version 2015-04.

The manufacturing phase is the life cycle phase which has the greatest impact on the majority of environmental indicators (based on compulsory indicators).

Please note that the values given above are only valid within the context specified and cannot be used directly to draw up the environmental assessment of an installation.

Registration N°	SCHN-2016-005	Drafting rules	PCR-ed3-EN-2015 04 02				
Verifier accreditation N°	0	Supplemented by	PSR-0005-ed1-EN -2012 12 11				
Date of issue	2/5/2016	Information and reference documents	www.pep-ecopassport.org				
		Validity period	5 years				
Independent verification of the declaration and data, in compliance with ISO 14025 : 2010							
Internal X External							
The PCR review was conducted by a panel of experts chaired by Philippe Osset (SOLINNEN)							
The elements of the present PEP cannot be compared with elements from another program.							
Document in compliance with ISO 14025 : 2010 « Environmental labels and declarations. Type III environmental declarations »							

Schneider Electric Industries SAS

35, rue Joseph Monier CS 30323 F- 92506 Rueil Malmaison Cedex RCS Nanterre 954 503 439 Capital social 896 313 776 €

www.schneider-electric.com

SCHN-2016-005

Published by Schneider Electric © 2015 - Schneider Electric – All rights reserved

2/5/2016