

# Pierlux Plus Colour Select LED **Downlight**

# PLUX43/4/6K

- Select Colour Temperature from 3000/4000/6500K with the switch located on the back of the fitting
- · Remote constant current dimmable LED driver
- · Die-cast aluminium housing with white trim finish



IPART



#### Performance

System Power	14W
Exit Lumen	1200lm
Efficacy	86lm/W
CCT	3000K, 4000K, 6500K
CRI	80
Operating Temperature	0°C to 40°C
Ingress Protection Rating	IP44
Beam Distribution	Symmetric
Beam Angle	100°
Warranty	3 Years
Lifetime	54,000hrs (L80/50)

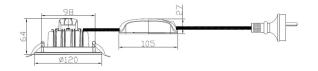
## **Physical**

Dimensions	Ø120 x H64mm
Cutout Diameter	100mm
Diffuser	Polycarbonate
Luminaire Colour	White
Weight	0.40kg
Luminaire Material	Aluminium (Die Cast)
Driver Location	Remote
Heatsink	Aluminium (Die Cast)
Finish	Powder Coated
Installation	Recessed

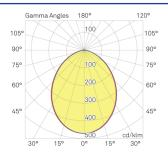
#### **Electrical**

Phase
240V
2A
88µs
0.06A
Class 2

# **Line Drawings**



#### **Photometrics**

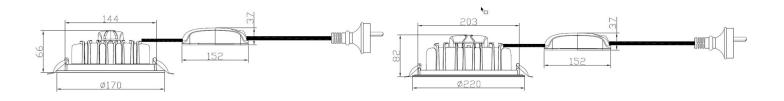


#### **Product Images**





### **Line Drawings**



### **Product Images**

