

# Product Environmental Profile

Vigi C120









#### **Product overview**

The functional unit of the Vigi C120 product range is to ensure protection of persons against electric shocks for 20 years.

This range consists of residual current modules intended to be associated with C120 circuit breaker with 2 poles, 3 poles and 4 poles.

Nominal current is 125 A, tripping sensitivity is 30 mA to 1 A with type AC, A, Asi.

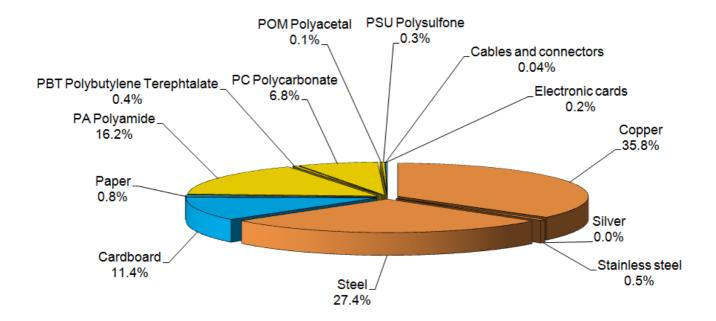
The representative product used for the analysis is the residual current module Vigi C120 30 mA type Asi 125 A 230/415 V 4 poles.

The environmental impacts of this referenced product are representative of the impacts of the other products of the range which are developed with a similar technology.

The environmental analysis was performed in conformity with ISO 14040.

#### **Constituent materials**

The mass of the product range is from 414.3 g and 844.3 g including packaging. It is 839.3 g for the residual current module Vigi C120 30 mA type Asi 125 A 230/415 V 4 poles. The constituent materials are distributed as follows:



## **Substance assessment**

Products of this range are designed in conformity with the requirements of the European RoHS Directive 2011/65/EU and do not contain, or only contain in the authorised proportions, lead, mercury, cadmium, hexavalent chromium or flame retardants (polybrominated biphenyls - PBB, polybrominated diphenyl ethers - PBDE) as mentioned in the Directive

Details of ROHS and REACH substances information are available on the Schneider-Electric <u>Green Premium</u> website . (http://www2.schneider-electric.com/sites/corporate/en/products-services/green-premium/green-premium.page )

## **Manufacturing**

The Vigi C120 product range is manufactured at a Schneider Electric production site on which an ISO14001 certified environmental management system has been established.

### **Distribution**

The weight and volume of the packaging have been optimized, based on the European Union's packaging directive.

The residual current module Vigi C120 30 mA type Asi 125 A 230/415 V 4 poles packaging weight is 104.3 g. It consists of 98 g of cardboard and 6.3g of paper.

The product distribution flows have been optimised by setting up local distribution centres close to the market areas.

#### **Product Environmental Profile – PEP**

#### Use

The products of the Vigi C120 product range do not generate environmental pollution (noise, emissions) requiring special precautionary measures in standard use.

The dissipated power depends on the conditions under which the product is implemented and used. This dissipated power is between 1.5 W and 3 W for the Vigi C120 product range. It is 3 W at 100% load for the referenced residual current module Vigi C120 30 mA type Asi 125 A 230/415 V 4 poles.

This thermal dissipation represents less than 0.003% of the power which passes through the product.

The product range does not require special maintenance operations.

#### **End of life**

At end of life, the products in the Vigi C120 range have been optimized to decrease the amount of waste and allow recovery of the product components and materials.

This product range doesn't need any special end-of-life treatment. According to countries' practices this product can enter the usual end-of-life treatment process.

The recyclability potential of the products has been evaluated using the "ECO DEEE recyclability and recoverability calculation method" (version V1, 20 Sep. 2008 presented to the French Agency for Environment and Energy Management: ADEME).

According to this method, the potential recyclability ratio without packaging is: 66%.

As described in the recyclability calculation method this ratio includes only metals and plastics which have proven industrial recycling processes.

## **Environmental impacts**

Life cycle assessment has been performed on the following life cycle phases: Materials and Manufacturing (M), Distribution (D), Installation (I) Use (U), and End of life (E).

Modeling hypothesis and method:

- The calculation was performed on residual current module Vigi C120 30 mA type Asi 125 A 230/415 V 4 poles.
- Product packaging is included.
- Installation components: no special components included.
- Scenario for the Use phase: this product range is included in the category 1, Energy passing product. Assumed service lifetime is 20 years and use scenario is product dissipation is 3W at 100% load, loading rate is 30% and service uptime 100%.
- The geographical representative area for the assessment is European, and the electrical power model used for calculation is European electrical power model.
- End of life impacts are based on a worst case transport distance to the recycling plant (1000km)

#### **Product Environmental Profile - PEP**

#### Presentation of the product environmental impacts

Environmental indicators	Unit	Vigi C120 30 mA type Asi 125 A 230/415 V 4 poles					
		S = M + D + I + U + E	М	D	I	U	E
Air Acidification (AA)	kg H+ eq	6.9782E-02	2.6966E-03	2.7072E-05	0.0000E+00	6.7048E-02	1.1142E-05
Air toxicity (AT)	m³	8.3150E+07	5.3271E+06	4.0243E+04	0.0000E+00	7.7766E+07	1.6593E+04
Energy Depletion (ED)	MJ	6.4599E+03	1.7015E+02	2.0292E+00	0.0000E+00	6.2869E+03	7.9991E-01
Global Warming Potential (GWP)	kg CO <sub>2</sub> eq.	3.2104E+02	1.0298E+01	1.4428E-01	0.0000E+00	3.1055E+02	5.6782E-02
Hazardous Waste Production (HWP)	kg	3.4472E-01	2.9144E-01	1.7823E-07	0.0000E+00	5.3275E-02	7.0259E-08
Ozone Depletion Potential (ODP)	kg CFC-11 eq.	7.1923E-05	1.1726E-06	2.7285E-10	0.0000E+00	7.0750E-05	1.0756E-10
Photochemical Ozone Creation Potential (POCP)	kg C₂H₄ eq.	2.2870E-02	3.6301E-03	3.7184E-05	0.0000E+00	1.9189E-02	1.4133E-05
Raw Material Depletion (RMD)	Y-1	2.3477E-14	1.9284E-14	2.9427E-18	0.0000E+00	4.1888E-15	1.1600E-18
Water Depletion (WD)	dm3	9.0462E+02	9.5105E+01	1.4951E-02	0.0000E+00	8.0949E+02	5.8938E-03
Water Eutrophication (WE)	kg PO₄³⁻ eq.	3.8462E-03	8.9374E-04	2.6755E-07	0.0000E+00	2.9521E-03	1.0547E-07
Water Toxicity (WT)	m³	1.4072E+02	2.3750E+00	6.1552E-02	0.0000E+00	1.3826E+02	2.4264E-02

Life cycle assessment has been performed with the EIME software (Environmental Impact and Management Explorer), version 5 and with its database version 2013-02

The Use phase is the life cycle phase which has the greatest impact on the majority of environmental indicators. And the manufacturing phase has the greatest impacts on the Hazardous Waste Production and Raw Material Depletion.

According to this environmental analysis, proportionality rules may be used to evaluate the impacts of other products of this range: depending on the impact analysis, the environmental indicators (except the HWP and RMD) of other products in this family may be proportional extrapolated by power dissipation of the product.

The HWP and RMD impact of the other products of the family may be proportional extrapolated by product mass.

## System approach

As the products of the range are designed in accordance with the European RoHS Directive 2011/65/EU, they can be incorporated without any restriction in an assembly or an installation subject to this Directive.

Please note that the values given above are only valid within the context specified and cannot be used directly to draw up the environmental assessment of an installation.

### **Product Environmental Profile – PEP**

# **Glossary**

Air Acidification (AA)	The acid substances present in the atmosphere are carried by rain. A high level of acidity in the rain can cause damage to forests. The contribution of acidification is calculated using the acidification potentials of the substances concerned and is expressed in mode equivalent of H <sup>+</sup> .			
Air Toxicity (AT)	This indicator represents the air toxicity in a human environment. It takes into account the usually accepted concentrations for several gases in the air and the quantity of gas released over the life cycle. The indication given corresponds to the air volume needed to dilute these gases down to acceptable concentrations.			
Energy Depletion (ED)	This indicator gives the quantity of energy consumed, whether it is from fossil, hydroelectric, nuclear of other sources. It takes into account the energy from the material produced during combustion. It is expressed in MJ.			
Global Warming (GW)	The global warming of the planet is the result of the increase in the greenhouse effect due to th sunlight reflected by the earth's surface being absorbed by certain gases known as "greenhouse effect" gases. The effect is quantified in gram equivalent of $CO_2$ .			
Hazardous Waste Production (HWP)	This indicator quantifies the quantity of specially treated waste created during all the life cycle phases (manufacturing, distribution and utilization). For example, special industrial waste in the manufacturing phase, waste associated with the production of electrical power, etc. It is expressed in kg.			
Ozone Depletion (OD)	This indicator defines the contribution to the phenomenon of the disappearance of the stratospheric ozone layer due to the emission of certain specific gases. The effect is expressed in gram equivalent of CFC-11.			
Photochemical Ozone Creation (POC)	This indicator quantifies the contribution to the "smog" phenomenon (the photochemical oxidation of certain gases which generates ozone) and is expressed in gram equivalent of ethylene ( $C_2H_4$ ).			
Raw Material Depletion (RMD)	This indicator quantifies the consumption of raw materials during the life cycle of the product. It expressed as the fraction of natural resources that disappear each year, with respect to all the annureserves of the material.			
Water Depletion (WD)	This indicator calculates the volume of water consumed, including drinking water and water from industrial sources. It is expressed in dm <sup>3</sup> .			
Water Eutrophication (WE)	Eutrophication is a natural process defined as the enrichment in mineral salts of marine or lake waters or a process accelerated by human intervention, defined as the enrichment in nutritive elements (phosphorous compounds, nitrogen compounds and organic matter). This indicator represents the water eutrophication of lakes and marine waters by the release of specific substances in the effluents. It is expressed in grams equivalency of PO43-(phosphate).			
Water Toxicity (WT)	This indicator represents the water toxicity. It takes into account the usually accepted concentrations for several substances in water and the quantity of substances released over the life cycle. The indication given corresponds to the water volume needed to dilute these substances down to acceptable concentrations.			

PEP achieved with Schneider-Electric TT01 V10 and TT02 V22 procedures in compliance with ISO14040 series standards

Registration N°: SCHN-2015-080			Applicable PCR : PEP–PCR–ed 2.1-EN-2012 12 11 completed by PSR-0005-ed1-EN-2012 12 11		
Verifier accreditation N°: VH08			Program informatio n: www.pep-ecopassport.org		
Date of issue: 06-2015			Period of validity: 4 years		
Independent verification of the declaration and data, according to ISO 14025:2006					
Internal	External	Х			
In compliance with ISO 14025:2006 type III environmental declarations					
PCR review was conducted by an expert panel chaired by J. Chevalier (CSTB).					
The elements of the actual PEP cannot be compared with elements from another program.					

**Schneider Electric Industries SAS** 

35, rue Joseph Monier CS 30323 F- 92506 Rueil Malmaison Cedex RCS Nanterre 954 503 439 Capital social 896 313 776 €

www.schneider-electric.com