
Product Environmental Profile

LCD Key Input





ENVPEP120702EN_V1 11/2020



General information

Representative product

LCD Key Input - 5085DL-GF

Description of the product

The main purpose of the LCD key input is to have a range of high end C-Bus switches that can control up to several control group with LCD interface displays labels and status information for each control group.

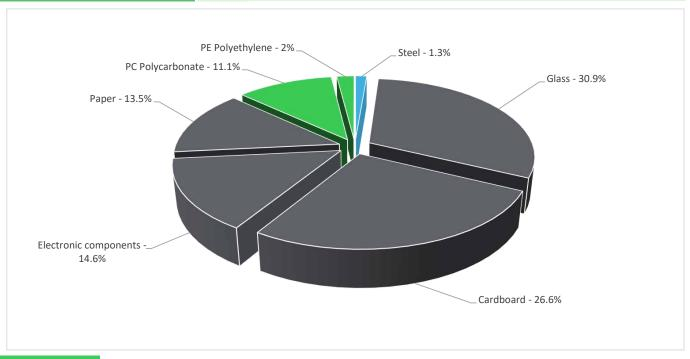
Functional unit

Establish, support and interrupt for 20 years rated currents in normal conditions of circuit characterized by the current 22mA, including any conditions specified for overload in operation characterized by the current 22mA, for the operating voltage 15~36V DC for a specified time.

Constituent materials

Reference product mass

281.38 g including the product, its packaging and additional elements and accessories



 Plastics
 13.1%

 Metals
 1.3%

 Others
 85.6%



Substance assessment

Products of this range are designed in conformity with the requirements of the RoHS directive (European Directive 2011/65/EU of 8 June 2011 and EU 2015/863) and do not contain, or only contain in the authorised proportions, lead, mercury, cadmium, hexavalent chromium, flame retardants (polybrominated biphenyls - PBB, polybrominated diphenyl ethers – PBDE), or phthalates (Bis(2-ethylhexyl) phthalate DEHP, Butyl benzyl phthalate - BBP, Dibutyl phthalate – DBP, Diisobutyl phthalate - DIBP) as mentioned in the Directive

Details of ROHS and REACH substances information are available on the Schneider-Electric Green Premium website http://www2.schneider-electric.com/sites/corporate/en/products-services/green-premium/green-premium.page

ENVPEP120702EN_V1 11/2020

Additional environmental information

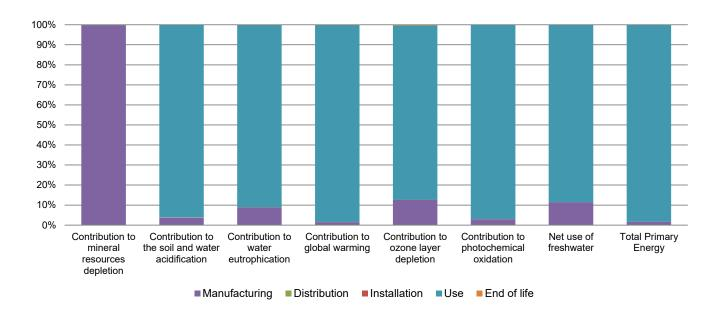
The LCD Key Input presents the following relevent environmental aspects						
Manufacturing	Manufactured at a Schneider Electric production site ISO14001 certified					
Distribution	Weight and volume of the packaging optimized, based on the European Union's packaging directive					
	Packaging weight is 118.6 g, consisting of Cardboard (63.2%), PS (4.1%), PE (0.5%), Paper (32.2%)					
Installation	Ref 5085DL-GF does not require any installation operations					
Use	The product does not require special maintenance operations.					
	End of life optimized to decrease the amount of waste and allow recovery of the product components and materials This product contains electronic card (10.98g & 30.2g) that should be separated from the stream of waste so as to					
End of life	optimize end-of-life treatment. The location of these components and other recommendations are given in the End of Life Instruction document which					
	is available on the Schneider-Electric Green Premium website					
	http://www2.schneider-electric.com/sites/corporate/en/products-services/green-premium/green-premium.page					
	Based on "ECO'DEEE recyclability and recoverability calculation method" Recyclability potential: 6% (version V1, 20 Sep. 2008 presented to the French Agency for Environment and Energy Management: ADEME).					

Environmental impacts

Reference life time	20 years. (Product lifetime is 10 years, based on PSR0005, consider 2 products.)					
Product category	Switches					
Installation elements	No special installation components need during installation phase, but transport of packaging to disposal, and disposal of packaging accounted for during installation.					
Use scenario	The consumed power is 0.8 W and 100% service uptime, service life is 10 years.					
Geographical representativeness	Australia					
Technological representativeness	The Modules of Technologies such as material production, manufacturing process and transport technology used in this PEP analysis (LCA-EIME in this case) are Similar and representative of the actual type of technologies used to make the product in production.					
	Manufacturing	Installation	Use	End of life		
Energy model used	Energy model used: Australia	Electricity mix; AC; consumption mix, at consumer; 240V; AU	Electricity mix; AC; consumption mix, at consumer; 240V; AU	Electricity mix; AC; consumption mix, at consumer; 240V; AU		

Compulsory indicators		LCD Key Inp	ut - 5085DL-GF				
Impact indicators	Unit	Total	Manufacturing	Distribution	Installation	Use	End of Life
Contribution to mineral resources depletion	kg Sb eq	2.76E-04	2.76E-04	0*	0*	6.15E-07	0*
Contribution to the soil and water acidification	kg SO ₂ eq	1.67E-01	6.18E-03	3.32E-04	5.34E-05	1.60E-01	1.32E-04
Contribution to water eutrophication	kg PO ₄ ³⁻ eq	4.65E-02	4.07E-03	7.64E-05	1.30E-05	4.23E-02	5.35E-05
Contribution to global warming	kg CO ₂ eq	1.59E+02	2.46E+00	7.26E-02	0*	1.56E+02	1.48E-01
Contribution to ozone layer depletion	kg CFC11 eq	2.15E-06	2.73E-07	0*	0*	1.87E-06	5.84E-09
Contribution to photochemical oxidation	kg C₂H₄ eq	2.24E-02	6.68E-04	2.37E-05	3.99E-06	2.17E-02	1.20E-05
Resources use	Unit	Total	Manufacturing	Distribution	Installation	Use	End of Life
Net use of freshwater	m3	1.79E-01	2.05E-02	0*	0*	1.59E-01	8.54E-05
Total Primary Energy	MJ	2.33E+03	3.71E+01	1.03E+00	0*	2.29E+03	5.95E-01

ENVPEP120702EN_V1 11/2020



Optional indicators		LCD Key Inp	ut - 5085DL-GF				
Impact indicators	Unit	Total	Manufacturing	Distribution	Installation	Use	End of Life
Contribution to fossil resources depletion	MJ	2.19E+03	2.33E+01	1.02E+00	0*	2.16E+03	4.85E-01
Contribution to air pollution	m³	1.52E+04	2.48E+02	3.09E+00	0*	1.50E+04	4.29E+00
Contribution to water pollution	m³	7.63E+03	4.54E+02	1.19E+01	1.95E+00	7.16E+03	7.47E+00
Resources use	Unit	Total	Manufacturing	Distribution	Installation	Use	End of Life
Use of secondary material	kg	3.93E-02	3.93E-02	0*	0*	0*	0*
Total use of renewable primary energy resources	MJ	6.29E+01	2.92E+00	0*	0*	6.00E+01	0*
Total use of non-renewable primary energy resources	MJ	2.27E+03	3.42E+01	1.03E+00	0*	2.23E+03	5.94E-01
Use of renewable primary energy excluding renewable primary energy used as raw material	MJ	5.86E+01	0*	0*	0*	6.00E+01	0*
Use of renewable primary energy resources used as raw material	MJ	4.27E+00	4.27E+00	0*	0*	0*	0*
Use of non renewable primary energy excluding non renewable primary energy used as raw material	MJ	2.26E+03	3.16E+01	1.03E+00	0*	2.23E+03	5.94E-01
Use of non renewable primary energy resources used as raw material	MJ	2.64E+00	2.64E+00	0*	0*	0*	0*
Use of non renewable secondary fuels	MJ	0.00E+00	0*	0*	0*	0*	0*
Use of renewable secondary fuels	MJ	0.00E+00	0*	0*	0*	0*	0*
Waste categories	Unit	Total	Manufacturing	Distribution	Installation	Use	End of Life
Hazardous waste disposed	kg	6.38E+00	9.69E-01	0*	0*	4.70E+00	7.11E-01
Non hazardous waste disposed	kg	3.12E+01	5.74E+00	0*	0*	2.55E+01	0*
Radioactive waste disposed	kg	2.29E-03	1.18E-03	1.84E-06	3.41E-07	1.11E-03	3.56E-06
Other environmental information	Unit	Total	Manufacturing	Distribution	Installation	Use	End of Life
Materials for recycling	kg	2.86E-01	3.13E-02	0*	2.35E-01	0*	1.98E-02
Components for reuse	kg	0.00E+00	0*	0*	0*	0*	0*
Materials for energy recovery	kg	3.60E-02	0*	0*	0*	0*	3.60E-02
Exported Energy	MJ	7.15E-04	6.72E-05	0*	6.48E-04	0*	0*

^{*} represents less than 0.01% of the total life cycle of the reference flow

Life cycle assessment performed with EIME version EIME v5.8.1, database version 2016-11 in compliance with ISO14044.

The Manufacturing phase has the greatest impact on Abiotic depletion. The use phase has the greatest impact on the majority of environmental indicators (based on compulsory indicators).

ENVPEP120702EN V1 11/2020

Please note that the values given above are only valid within the context specified and cannot be used directly to draw up the environmental assessment of an installation.

Registration number	ENVPEP120702EN_V1	Drafting rules	PCR-ed3-EN-2015 04 02
Date of issue	11/2020	Supplemented by	PSR-0005-ed2-EN-2016 03 29
Validity period	5 years	Information and reference documents	www.pep-ecopassport.org

Independent verification of the declaration and data

Internal Χ External

The elements of the present PEP cannot be compared with elements from another program.

Document in compliance with ISO 14021:2016 « Environmental labels and declarations - Self-declared environmental claims (Type II environmental labelling) »

Schneider Electric Industries SAS

Country Customer Care Center http://www.schneider-electric.com/contact

35, rue Joseph Monier

CS 30323

F- 92506 Rueil Malmaison Cedex

RCS Nanterre 954 503 439 Capital social 896 313 776 €

www.schneider-electric.com

Published by Schneider Electric

11/2020 ENVPEP120702EN_V1 © 2019 - Schneider Electric - All rights reserved

ENVPEP120702EN V1 11/2020