

PRODUCT DATASHEET CFL SQUARE 16 W/827 GR8

OSRAM CFL SQUARE 2 pins | Square CFLni with 2-pin GR8 base for CCG operation



AREAS OF APPLICATION

- Low-profile wall and ceiling luminaires
- Public buildings, reception areas, offices, corridors, etc.
- Shops
- Supermarkets and department stores
- Hotels, restaurants
- Industry

PRODUCT BENEFITS

- Square shape provides uniform distribution of light
- No shadows at either end and no dark patches
- Extremely low profile
- Very economical
- Good quality of light
- Long service life

PRODUCT FEATURES

- Single-ended two-pin plug-in GR8 base
- Short and compact pin-base lamp with double-turn tubes
- Color rendering index R_a: 80...89



TECHNICAL DATA

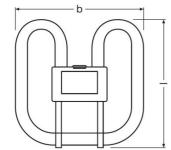
Electrical data

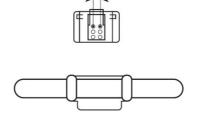
Nominal wattage	16.00 W
Rated wattage	16.00 W

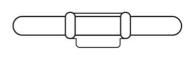
Photometrical data

Nominal luminous flux	1050 lm
Light color (designation)	LUMILUX INTERNA
Luminous flux at 25 °C	1050 lm
Rated luminous flux	1050 lm
Rated color temperature	2700 К
Color rendering index Ra	8089
Rated LLMF at 4,000 h	0.78
Rated LLMF at 6,000 h	0.76
Rated LLMF at 8,000 h	0.75
Color temperature	2700 К
Luminous flux	1050 lm
Color rendering index Ra	8089

Dimensions & weight







Overall length	138.0 mm
Length	138.0 mm ¹⁾
Length acc. to IEC standard	138 mm
Outer bulb	T12
Maximum diameter	13.0 mm

¹⁾ Maximum

Lifespan

Nominal lamp life time	10000 h
Nominal lamp life time	10000 h

PRODUCT DATASHEET

Rated lamp life time	10000 h
Service life	6000 h
Rated lamp survival factor at 2,000 h	0.99
Rated lamp survival factor at 4,000 h	0.94
Rated lamp survival factor at 6,000 h	0.84
Rated lamp survival factor at 8,000 h	0.68
Operation mode LLMF/LSF	50 Hz
Lifespan	10000 h

Additional product data

Base (standard designation)	GR8
Mercury content	2.5 mg

Capabilities

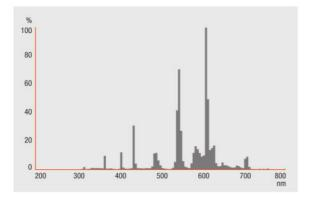
Certificates & standards

Energy efficiency class	В
Energy consumption	20 kWh/1000h
Energy efficiency class	В

Country-specific categorizations

ILCOS	FSS-16/827-I-GR8
-------	------------------

Light Distribution



Spectral power distribution

EQUIPMENT / ACCESSORIES

- Suitable for operation on conventional control gear

SAFETY ADVICE

In case of lamp breakage: www.ledvance.com/brokenlamp

LOGISTICAL DATA

Product code	Product description	Packaging unit (Pieces/Unit)	Dimensions (length x width x height)	Volume	Gross weight
4050300816852	CFL SQUARE 16 W/827 GR8	Shipping carton box 20	326 mm x 185 mm x 322 mm	19.42 dm³	2834.00 g

The mentioned product code describes the smallest quantity unit which can be ordered. One shipping unit can contain one or more single products. When placing an order, for the quantity please enter single or multiples of a shipping unit.

DISCLAIMER

Subject to change without notice. Errors and omission excepted. Always make sure to use the most recent release.