

# **PRODUCT DATASHEET** DULUX S/E 11 W/840

OSRAM DULUX S/E | Short CFLni, with 4-pin base for ECG operation



#### **AREAS OF APPLICATION**

- Offices, public buildings
- Shops
- Supermarkets and department stores
- Hotels, restaurants

#### **PRODUCT BENEFITS**

- Extremly economical
- Good quality of light
- Improved maintenance
- Low power consumption (7 W, 9 W, 11 W)
- Long service life
- Extremely low profile

#### **PRODUCT FEATURES**

- Average life: 20,000 h (with QUICKTRONIC)
- Color rendering index R<sub>a</sub>: 80...89
- Dimmable (3...100 %)
- Short and compact pin-base lamps with single-turn tubes
- Single-ended four-pin plug-in 2G7 base
- Operates on battery, solar and AC power with suitable electronic control gear



## **TECHNICAL DATA**

## Electrical data

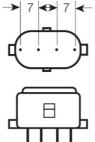
Nominal wattage	11.00 W				
Rated lamp efficacy (HF data 25 °C)	Under clarification by authority and standardization body				
Rated wattage	11.80 W				

#### Photometrical data

Nominal luminous flux	900 lm					
Light color (designation)  LUMILUX Cool White						
Luminous flux at 25 °C	900 lm					
Rated luminous flux	900 lm					
Rated color temperature	4000 K					
Color rendering index Ra	8089					
Rated LLMF at 2,000 h	0.89					
Rated LLMF at 4,000 h	0.86					
Rated LLMF at 6,000 h	0.84					
Rated LLMF at 8,000 h	0.81					
Rated LLMF at 12,000 h	0.79					
Rated LLMF at 16,000 h	0.78					
Rated LLMF at 20,000 h	0.76					
Color temperature	4000 K					
Luminous flux	900 lm					
Color rendering index Ra	8089					

## Dimensions & weight





Overall length 212.0 mm	
Length 214.0 mm	
Length acc. to IEC standard 215 mm	

Length with base excl. base pins/connection	214.00 mm		
Outer bulb	T12		
Maximum diameter	12.0 mm		

## Lifespan

Nominal lamp life time	20000 h
Rated lamp life time	20000 h
Service life	13000 h <sup>1)</sup>
Rated lamp survival factor at 2,000 h	0.99
Rated lamp survival factor at 4,000 h	0.99
Rated lamp survival factor at 6,000 h	0.99
Rated lamp survival factor at 8,000 h	0.99
Rated lamp survival factor at 12,000 h	0.95
Rated lamp survival factor at 16,000 h	0.81
Rated lamp survival factor at 20,000 h	0.50
Operation mode LLMF/LSF	HF
Lifespan	20000 h <sup>1)</sup>

 $<sup>^{1)}</sup>$  With preheat ECG

## Additional product data

Base (standard designation)	2G7		
Mercury content	1.3 mg		
Product remark	For ECG operation only		

## Capabilities

<b>Dimmable</b> Yes
---------------------

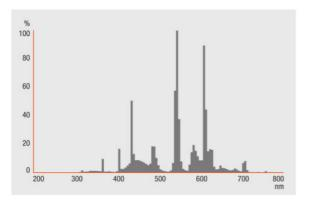
## Certificates & standards

Energy efficiency class	A			
Energy consumption	13 kWh/1000h			
Energy efficiency class	A			

## Country-specific categorizations

ILCOS	FSDH-11/840-/P/-2G7

## **Light Distribution**




Spectral power distribution

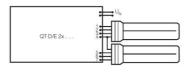
## **EQUIPMENT / ACCESSORIES**

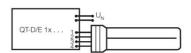
- Suitable for operation on electronic control gear

#### **SAFETY ADVICE**

In case of lamp breakage: www.ledvance.com/brokenlamp







Others graphics Circuit diagram Circuit diagram

LOGISTICAL DATA

Product code	Product description	Packaging unit (Pieces/Unit)	Dimensions (length x width x height)	Volume	Gross weight	
4008321468765	DULUX S/E 11 W/840	Shipping carton box 10	126 mm x 86 mm x 240 mm	2.60 dm <sup>3</sup>	510.00 g	
4050300020181	DULUX S/E 11 W/840	Shipping carton box 10	224 mm x 138 mm x 97 mm	3.00 dm <sup>3</sup>	513.00 g	

The mentioned product code describes the smallest quantity unit which can be ordered. One shipping unit can contain one or more single products. When placing an order, for the quantity please enter single or multiples of a shipping unit.

#### **DISCLAIMER**

Subject to change without notice. Errors and omission excepted. Always make sure to use the most recent release.

DULUX S/E 11 W/840

PRODUCT DATASHEET

## OSRAM DULUX S/E | Short CFLni, with 4-pin base for ECG operation

Product name	Product name ECG	EAN	Nominal current	Nominal wattage + Power loss	Luminous flux at 25 °C	Number of lighting outlets	EEI – Energy Label
DULUX S/E 11 W/840	QT-ECO 1x4-16/220-240 L	4050300660370	0.09 A	13.00 W	900 lm	1	A3
	QT-ECO 1x4-16/220-240 S	4050300638584	0.09 A	13.00 W	900 lm	1	A3
	QT-ECO 2x5-11/220-240 S	4050300821504	0.16 A	24.00 W	700 lm	2	A2 BAT
	QTP-D/E 1x10-13	4008321181572	0.06 A	14.00 W	900 lm	1	
	QTP-D/E 2x10-13	4008321181596	0.12 A	28.00 W	950 lm	2	