

CLIPSAL

by Schneider Electric

# **Quick Connect** Surface Socket

KRONE

**QUICK** 

413QC

Installation Instructions REGISTERED DESIGN • REGISTERED PATENT

### The ADC KRONE LSA-PLUS® Contact Difference

- 1. Insulation clamping ribs hold the wire securely and isolate the contact area from vibration and mechanical stress.
- Contact tags at 45° across the axis of the wire make a solid. gas-tight connection.
- Unique axial and torsional restoring forces maintain a durable connection.



## Specifications

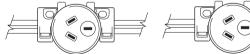
Rating 10A 250V a c

Conductor 1.0mm2 to 2.5mm2 solid/stranded to AS/NZS5000.

Range DO NOT use for conductors outside this range.

50mm mounting centres to suit 413NPQC nail plates or direct fixing. Clamping of

insulation and sheathing fulfils the requirement of AS/NZS3000.2000.



ONLY suits mid cable connection

end cable connection



Mounting

- This product must be installed by a suitably qualified person.
- Contact with electricity can cause serious injury or death. Disconnect power supply before connecting or disconnecting this product.

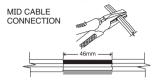


Due to the nature of the contacts used in this product, both installation and in service continuity testing shall NOT be conducted with a standard instrument probe. A loaded plug or instrument probes that utilise flat pins MUST be used.

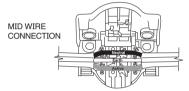
### Installation Instructions

Remove outer sheathing ONLY to required length of 46mm (mid connection) using stripping template on lid. For end connection remove approximately 70mm.

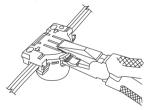
TIP: Use Clipsal stripping pliers (Cat No: 852QCP) to cut through sheathing and peel it away.



2 Lay cable into terminal paths. Ensure correct polarity by following colour coding.

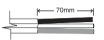


3 Close lid and squeeze with pliers until both clips latch.



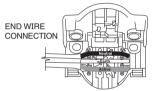


STRIPPING PLATE

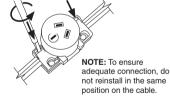


END CABLE CONNECTION

**NOTE:** When connecting at cable end, place tails into individual cavities.



To reopen insert screwdriver and twist to release clips on both ends.



# Schneider Electric (Australia) Pty Ltd

Contact us: clipsal.com/feedback

ciipsai.com/reedback

**National Customer Care Enquiries:** 

# Tel 1300 2025 25 Fax 1300 2025 56

Schneider Electric (Australia) Pty Ltd reserves the right to change specifications, modify designs and discontinue items without incurring obligation and whilst every effort is made to ensure that descriptions, specifications and other information in this catalogue are correct, no warranty is given in respect thereof and the company shall not be liable for any error therein.

© 2014 Schneider Electric. All Rights Reserved.

Trademarks are owned by Schneider Electric Industries SAS or its affiliated companies.

F1762/08

clipsal.com